Participatory Budgeting – Update for Clydesdale Area Committee December			
2022			
Service Area		Lead Officer	
	Education		Laura Mitchell

### **Stage 1 : Pre Consultation :**

- What are we asking the public for their view on (what service is it / description etc)?
- · How much funding are we asking about?
- Who are we asking,
- How are we doing this?
- When are we doing this?
- When will we report back?

#### **Progress update since last Area Committee**

### **Participatory Budget Allocation:**

The figures reported at last area committee have been updated, with new information we have gathered from schools. The latest figures are as follows:

Schools within the Clydesdale area have collectively allocated £100,406.85 (approximately 7%) of their £1,435,165 PEF Allocation for participatory budgeting (PB). Appendix 1 shows a breakdown of this for each of the learning communities. Appendix 2 summarises the percentage of PEF allocation that schools have allocated for participatory budgeting – 68% of schools have allocated the minimum 5% of their PEF budget, whilst 32% of schools have allocated more than this.

#### **Reported Outcome**

The Participatory Budgeting Stakeholder Group in each school has led the PB process in their school with the consultation now complete. Appendix 3 outlines the outcome of the vote for each school. Appendix 4 shows the distribution of spend across the Clydesdale Area. Appendix 5 outlines the distribution of votes by stakeholders across the Clydesdale area.

### **Next Steps**

Schools are now progressing with their spend, to ensure the minimum 5% is spent in full by end of March 2023. The central Equity Team are available to help schools navigate any challenges they face to ensure a full spend before the end of the financial year.

### **Stage 2 : Post Consultation**

- The outcome of the PB activity
- What happens next?
- Further reporting requirements (eg required Committee approval)

Following the voting, Education Resources will provide Area Committees with the following:

- Summary Report of each school's PB outcome (available late October/early November) and Local Authority and Area analysis report of this
- Case studies of school activity, which has had particular impact/success (ongoing throughout the year)
- Detailed Local Authority Financial Report of how PEF money allocated for PB has been spent (May/June 2023)

Education Resources will support schools with implementation of this and monitor and track the impact of this activity. Findings will inform any future PB activity within Education Resources.

Regular PB Updates and the highlighting of good practice will be communicated to schools via the Equity Hub and through our @SLCEquity Twitter handle.

Appendix 1:





# Projected Clydesdale Participatory Budgeting Spend for 22/23

£100,406.85

7% of Clydesdale schools collective PEF Budget

Split across learning communities:

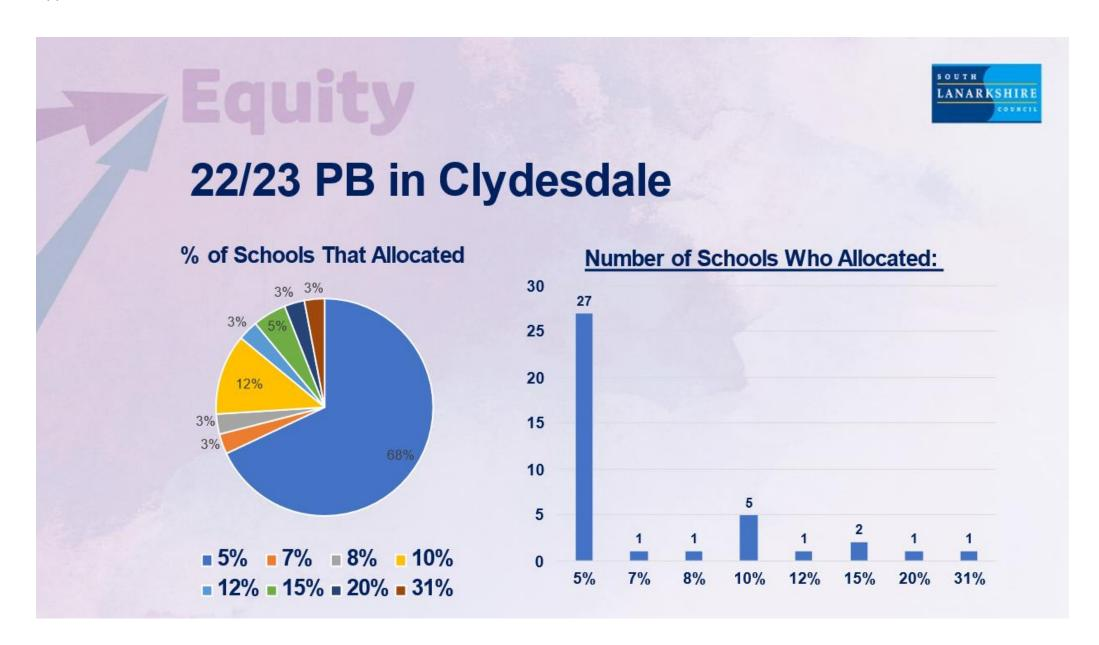
Biggar = £11,102 (11% of Clydesdale PB budget)

Carluke = £54,742.10 (55% of Clydesdale PB budget)

Lanark = £18,170.25 (18% of Clydesdale PB budget)

Lesmahagow = £16,392.50 (16% of Clydesdale PB budget)

Appendix 2:





# Biggar Learning Community

School	PB Allocation	PB % of PEF	Category of Spend
Abington Primary	£162.00	5%	Resources/Training for Clubs
Auchengray primary	£486	15%	Outdoor Play Equipment
Biggar High School	£2,572.50	5%	Health and Wellbeing Day
Biggar Primary	£1,049	5%	Educational Excursions
Black Mount Primary	£810	15%	Educational Excursions
Carnwath Primary	£1,715.00	5%	Educational Excursions
Coulter Primary	£432.00	10%	Educational Excursions
Crawford Primary	£183.75	5%	Outdoor Play Equipment
Leadhills Primary	£367.50	5%	Extra-curricular Activities
Libberton Primary	£612.50	5%	Educational Excursions
Tinto Primary	£2,658.25	31%	Educational Excursions
Wiston Primary	£61.25	5%	Outdoor Play Equipment

Total PB Allocation - £11,102 Average PB % - 9%

### **Carluke Learning Community**



School	PB Allocation	PB % of PEF	Category of Spend
<b>Braidwood Primary</b>	£1,225.00	10%	<b>Educational Excursions</b>
Carluke High School	£25,970.00	20%	Outdoor Gym Equipment
Carluke Primary	£5,390.00	8%	Educational Excursions
Crawforddyke			Playground Equipment
Primary	£5,083.75	5%	
Forth Primary	£3,186.00	5%	Educational Excursions
High Mill Primary	£5,961.60	12%	Educational Excursions
Kirkton Primary	£857.50	5%	Playground Equipment
Law Primary	£1,837.50	5%	Visiting Specialists
			Enhanced Learning
Victoria Park School	£5,230.75	7%	Experiences

Total PB Allocation - £54,742.10 Average PB % - 9%

## **Lanark Learning Community**



School	PB Allocation	PB % of PEF	Category of Spend
Braehead Primary	£122	10%	Transport for Clubs
Carmichael Primary	£367	5%	Library Development
<b>Carstairs Junction Primary</b>	£1,531.25	5%	Educational Excursions
Carstairs Primary	£1,286.25	5%	Residential Trips
Douglas Primary	£1,960.00	5%	Educational Excursions
Kirkfieldbank Primary	£980	10%	Educational Excursions
Lanark Grammar	£5,700	5%	Outdoor Seating Area
Lanark Primary	£2,430.00	5%	Educational Excursions
New Lanark Primary	£1404	10%	Educational Excursions
Rigside Primary	£1,960.00	5%	Educational Excursions
Robert Owen Memorial			Educational Excursions
Primary	£3,001.00	5%	
Underbank Primary	£428.75	5%	Online Subscription

Total PB Allocation - £18,170.25 Average PB % - 6%



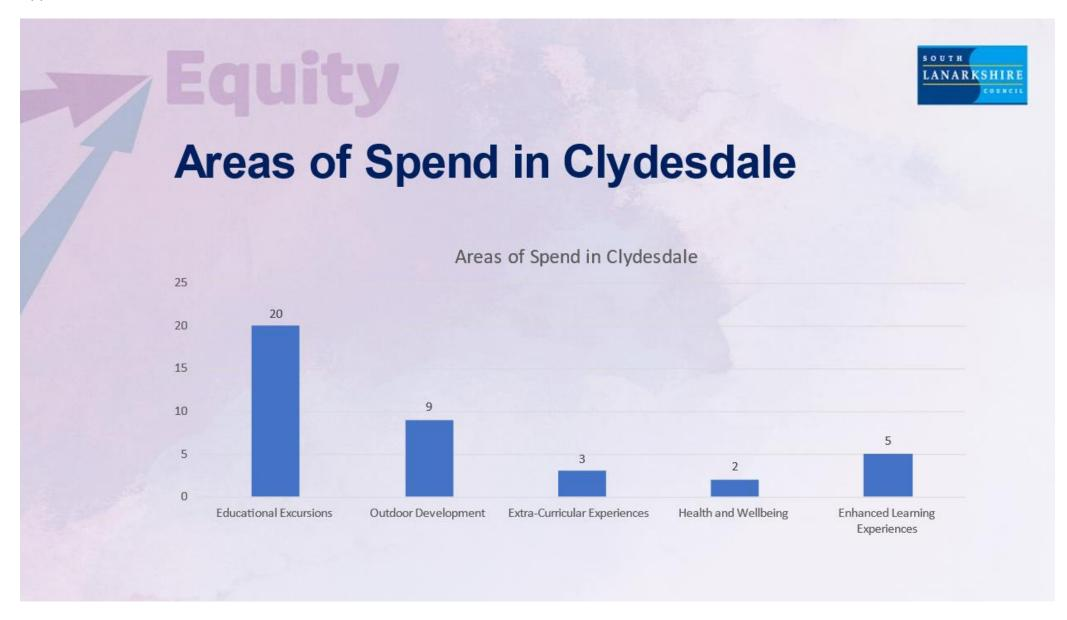


### **Lesmahagow Learning Community**

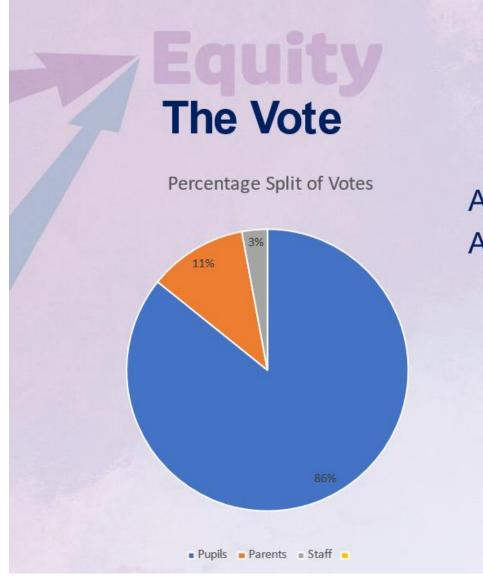
School	PB Allocation	PB % of PEF	Category of Spend
Bent Primary	£2,143.75	5%	PE Equipment
Blackwood Primary	£3,001.25	5%	Outdoor Equipment
Coalburn Primary	£1,286.25	5%	Educational Excursions
Lesmahagow High School	£4,287.50	5%	<b>Enhancing School Experiences</b>
Milton Primary	£1,080.00	5%	Educational Excursions
Woodpark Primary	£4,593.75	5%	Outdoor Equipment

Total PB Allocation - £16,392.50 Average PB % - 5%

### Appendix 4:



### Appendix 5:





Average % of Pupils who voted = 87% Average % of staff who voted = 83%

### **Total votes**

Number of pupil votes = 5,614

Number of parent votes = 1,696

Number of staff votes = 801